# **BRISCOE COUNTY, TEXAS**

# ANNUAL FINANCIAL REPORT

# FOR THE FISCAL YEAR ENDED SEPTEMBER 30, 2019

# **BRISCOE COUNTY, TEXAS**

# ANNUAL FINANCIAL REPORT FOR THE YEAR ENDED SEPTEMBER 30, 2019

# TABLE OF CONTENTS

	Statement Identification	Page <u>No.</u>
FINANCIAL SECTION		
Independent Auditor's Report		1
Management's Discussion and Analysis (Required Supplementary Informat	ion)	4
BASIC FINANCIAL STATEMENTS Government-Wide Financial Statements: Statement of Net Position Statement of Activities Fund Financial Statements: Balance Sheet – Governmental Funds Reconciliation of the Governmental Funds Balance Sheet to the Statement of Net Position Statement of Revenues, Expenditures, and Changes in Fund Balances – Governmental Funds Reconciliation of the Statement of Revenues, Expenditures, and Changes in Fund Balances to the Statement of Activities Fiduciary Financial Statement: Statement of Fiduciary Net Position	Exhibit A-1 Exhibit A-2 Exhibit A-3 Exhibit A-4 Exhibit A-5 Exhibit A-6 Exhibit A-7	11 12 13 14 15 16 17
NOTES TO FINANCIAL STATEMENTS		18
REQUIRED SUPPLEMENTARY INFORMATION Schedule of Changes in Net Pension Liability (Asset) and Related Ratios Schedule of Employer Contributions Schedule of Changes in the Total OPEB Liability and Related Ratios Budgetary Comparison – General Fund Budgetary Comparison – Road and Bridge	Exhibit B-1 Exhibit B-2 Exhibit B-3 Exhibit B-4 Exhibit B-5	38 39 40 41 42
Notes to Required Supplementary Information		43
OTHER INFORMATION REQUIRED BY GOVERNMENT AUDITING STANDA Report on Internal Control Over Financial Reporting and on Compliance and Other Matters Based on an Audit of Financial Statements	RDS	
Performed in Accordance with Government Auditing Standards		44

#### BOLINGER, SEGARS, GILBERT & MOSS, L.L.P. CERTIFIED PUBLIC ACCOUNTANTS PHONE: (806) 747-3806 FAX: (806) 747-3815 8215 Nabhville Avenue

LUBBOCK, TEXAS 79423-1954

# Independent Auditor's Report

To the Honorable Judge and Members of the Commissioners' Court of Briscoe County, Texas

#### **Report on the Financial Statements**

We have audited the accompanying financial statements of the governmental activities, each major fund, and the aggregate remaining fund information of Briscoe County, Texas (the County) as of and for the fiscal year ended September 30, 2019, and the related notes to the financial statements, which collectively comprise the County's basic financial statements as listed in the table of contents.

#### Management's Responsibility for the Financial Statements

Management is responsible for the preparation and fair presentation of these financial statements in accordance with accounting principles generally accepted in the United States of America; this includes the design, implementation, and maintenance of internal control relevant to the preparation and fair presentation of financial statements that are free from material misstatement, whether due to fraud or error.

#### Auditor's Responsibility

Our responsibility is to express opinions on these financial statements based on our audit. We conducted our audit in accordance with auditing standards generally accepted in the United States of America and the standards applicable to financial audits contained in *Government Auditing Standards*, issued by the Comptroller General of the United States. Those standards require that we plan and perform the audit to obtain reasonable assurance about whether the financial statements are free from material misstatement.

An audit involves performing procedures to obtain audit evidence about the amounts and disclosures in the financial statements. The procedures selected depend on the auditor's judgment, including the assessment of the risks of material misstatement of the financial statements, whether due to fraud or error. In making those risk assessments, the auditor considers internal control relevant to the entity's preparation and fair presentation of the financial statements in order to design audit procedures that are appropriate in the circumstances, but not for the purpose of expressing an opinion on the effectiveness of the entity's internal control. Accordingly, we express no such opinion. An audit also includes evaluating the appropriateness of accounting policies used and the reasonableness of significant accounting estimates made by management, as well as evaluating the overall presentation of the financial statements.

We believe that the audit evidence we have obtained is sufficient and appropriate to provide a basis for our audit opinions.

# Opinions

In our opinion, the financial statements referred to above present fairly, in all material respects, the respective financial position of the governmental activities, each major fund, and the aggregate remaining fund information of Briscoe County, Texas as of September 30, 2019, and the respective changes in financial position, thereof for the year then ended in accordance with accounting principles generally accepted in the United States of America.

# Other Matters

#### Required Supplementary Information

Accounting principles generally accepted in the United States of America require that the management's discussion and analysis, schedule of changes in net pension liability (asset) and related ratios, schedule of employer contributions, schedule of changes in the total OPEB liability and related ratios, and budgetary comparison information on pages 4 through 10 and 38 through 42 be presented to supplement the basic financial statements. Such information, although not a part of the basic financial statements, is required by the Governmental Accounting Standards Board, who considers it to be an essential part of financial reporting for placing the basic financial statements in an appropriate operational, economic, or historical context. We have applied certain limited procedures to the required supplementary information in accordance with auditing standards generally accepted in the United States of America, which consisted of inquiries of management about the methods of preparing the information and comparing the information for consistency with management's responses to our inquiries, the basic financial statements, and other knowledge we obtained during our audit of the basic financial statements. We do not express an opinion or provide any assurance on the information because the limited procedures do not provide us with sufficient evidence to express an opinion or provide any assurance.

# Other Reporting Required by Government Auditing Standards

In accordance with *Government Auditing Standards*, we have also issued our report dated \_\_\_\_\_\_, 2019, on our consideration of the County's internal control over financial reporting and on our tests of its compliance with certain provisions of laws, regulations, contracts, and grant agreements and other matters. The purpose of that report is to describe the scope of our testing of internal control over financial reporting and compliance and the results of that testing, and not to provide an opinion on internal control over financial reporting or on compliance. That report is an integral part of an audit performed in accordance with *Government Auditing Standards* in considering of the County's internal control over financial reporting and compliance.

Balinger, Segars, Silbert & Mars LLP

**Certified Public Accountants** 

Lubbock, Texas

\_\_\_\_\_, 2019

# **BRISCOE COUNTY, TEXAS**

#### MANAGEMENT'S DISCUSSION AND ANALYSIS (Required Supplementary Information)

This section of Briscoe County's (the County) annual financial report presents our discussion and analysis of the County's financial performance during the fiscal year ended September 30, 2019. Please read it in conjunction with the County's financial statements.

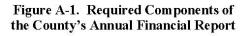
# FINANCIAL HIGHLIGHTS

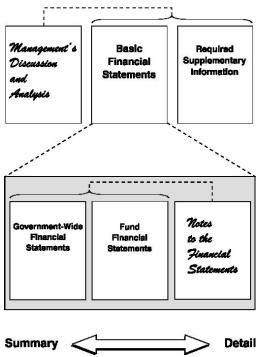
- The County's total combined net position was \$2,642,714 at September 30, 2019. Of this amount, \$1,569,641 (unrestricted net position) may be used to meet the County's ongoing obligations.
- During the year, the County's expenses were \$121,976 less than the \$1,811,112 generated in taxes and other revenues for governmental activities.
- The General Fund reported a fund balance this year of \$1,635,077, of which \$1,533,191 is the unassigned fund balance and is available for spending at the government's discretion.

# **OVERVIEW OF THE FINANCIAL STATEMENTS**

This annual report consists of three parts—management's discussion and analysis (this section), the basic financial statements, and required supplementary information. The basic financial statements include two kinds of statements that present different views of the County:

- The first two statements are Government-Wide Financial Statements that provide both long-term and short-term information about the County's overall financial status.
- The remaining statements are Fund Financial Statements that focus on individual parts of the government, reporting the County's operations in more detail than the government-wide statements.
- The Governmental Funds statements tell how general government services were financed in the short-term as well as what remains for future spending.
- Fiduciary Fund statements provide information about the financial relationships in which the County acts solely as a trustee or agent for the benefit of others, to whom the resources in question belong.





The financial statements also include notes that explain some of the information in the financial statements and provide more detailed data. The statements are followed by a section of required supplementary information that further explains and supports the information in the financial statements. Figure A-1 shows how the required parts of this annual report are arranged and related to one another.

Figure A-2 summarizes the major features of the County's financial statements, including the portion of the County's government they cover and the types of information they contain. The remainder of this overview section of management's discussion and analysis explains the structure and contents of each of the statements.

Type of Statement	Government-Wide	Governmental Funds	Fiduciary Funds
Scope	Entire County's government The activities of the County th (except fiduciary funds) are not proprietary or fiduciary		Instances in which the County is the trustee or agent for someone else's resources
Required financial	Statement of net position Balance Sneet		Statement of fiduciary net position
statements	ents Statement of activities expenditures and changes in		Statement of changes in fiduciary net position
Accounting basis and measurement focus	Accrual accounting and economic resource focus	Modified accrual accounting and current financial resources focus	Accrual accounting and economic resources focus
<i>Type of asset/liability information</i>	All assets and liabilities, both financial and capital, short-term and long-term	used up and liabilities that come due during the year or soon thereafter; no capital assets	All assets and liabilities, both short-term and long-term; the Agency's funds do not currently contain capital assets, although they can
Type of flow/outflow	All revenues and expenses during year, regardless of when cash is received or paid	Revenues for which cash is received during or soon after the end of the year; expenditures when goods or services are received	All revenues and expenses during year; regardless of when cash is received or paid

FIGURE A-2 MAJOR FEATURES OF THE COUNTY'S GOVERNMENT-WIDE AND FUND STATEMENTS

#### **Government-Wide Statements**

The government-wide statements are designed to provide readers with a broad overview of the County's finances, using accounting methods similar to those used by private-sector companies. The Statement of Net Position (Page 11) presents information on all of the County's assets, deferred outflows of resources, liabilities, and deferred inflows of resources, with the difference reported as net position. Over time, increases or decreases in net position may serve as a useful indicator of whether the County's financial position is improving or deteriorating when examined in conjunction with nonfinancial factors. The Statement of Activities (Page 12) presents information showing how the government's net position changed during the fiscal year. All changes in net position are reported as soon as the underlying event giving rise to the change occurs, regardless of the timing of related cash flows.

Both of these government-wide financial statements distinguish functions of the County that are principally supported by taxes and intergovernmental revenues (governmental activities) from other functions that are intended to recover all or a significant portion of their costs through user fees and charges (business-type activities). Governmental activities include general government, public safety, road and bridge, extension services, culture and recreation. These activities are financed primarily by property taxes and grants.

# Fund Financial Statements

The Fund Financial Statements provide more detailed information about the County's most significant funds – not the County as a whole. Funds are groupings of related accounts that the County uses to keep track of specific sources of funding and spending for particular purposes. The County, like other state and local governments, uses funds to show compliance with finance-related legal requirements as well as to control and manage money for other particular purposes.

The County has two types of funds:

 Governmental funds—Most of the County's basic services are included in governmental funds, which focus on short-term inflows and outflows of available resources and the balances of these resources that are available at the end of the year. Because the focus of governmental funds is narrower than that of the government-wide financial statements, it is useful to compare the information presented for governmental funds with similar information presented for governmental activities in the governmentwide financial statements. By doing so, readers may better understand the long-term impact of the governmental Fund Statement of Revenues, Expenditures, and Changes in Fund Balance Sheet and the Governmental Fund Statement of Revenues, Expenditures, and Changes in Fund Balances provide a reconciliation to facilitate this comparison between governmental funds and governmental activities. These reconciliations can be found on pages 14 and 16 of the basic financial statements section.

The County maintains three individual governmental funds. Information is presented separately in the governmental fund statements for the General Fund, Road and Bridge Fund, and Jury Fund.

The County adopts an annual appropriated budget for its funds. Budgetary comparison schedules have been provided on pages 41 and 42 to demonstrate compliance with these budgets.

• *Fiduciary funds*—The County is the trustee, or fiduciary, for certain funds. The County is responsible for ensuring that the assets reported in these funds are used for their intended purposes. All of the County's fiduciary activities are reported in a separate statement of fiduciary net position on page 17. Fiduciary funds are not reflected in the government-wide financial statements because the County cannot use these assets to finance its operations.

# FINANCIAL ANALYSIS OF THE COUNTY AS A WHOLE

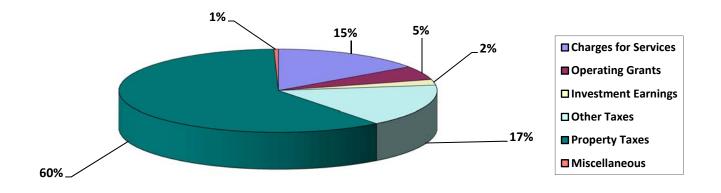
The County's combined net position was \$2,642,714 at September 30, 2019. The largest portion of the County's net position, \$2,223,869, reflects its cash, investments, accounts receivable, and prepaid expenses, with the remainder \$485,328 reported as capital assets.

# Table A-1 Briscoe County's Net Position

(in thousands)

	Governmental Activities,					
		2019		2018		
Current and Other Assets	\$	2,224	\$	2,111		
Capital and Non-Current Assets		485		540		
Total Assets	\$	2,709	\$	2,651		
Deferred Outflows of Resources	\$	185	\$	53		
Current Liabilities	\$	49	\$	71		
Non-Current Liabilities		191		79		
Total Liabilities	\$	240	\$	150		
Deferred Inflows of Resources	\$	11	\$	33		
Net Position						
Net Investment in Capital Assets	\$	485	\$	448		
Restricted		588		635		
Unrestricted		1,570		1,438		
Total Net Position	\$	2,643	\$	2,521		

**Changes in Net Position** - The County's net position increased by \$121,976 during the current fiscal year.



**Governmental Activities** - Total revenues for the fiscal year ending September 30, 2019 were \$1,811,112. Approximately 77% of the County's revenue comes from taxes, while 15% comes from charges for services. Investment earnings, operating grants, and miscellaneous revenues account for 8% of total revenues.

# Table A-2 Briscoe County Changes in Net Position

(in thousands)

	Governmental Activities,				
		2019	_	2018	
Revenues:					
Program Revenues					
Charge for Services	\$	277	\$	242	
Operating Grants and Contributions		98		104	
General Revenues					
Property Taxes		1,088		1,095	
Other Taxes		300		300	
Investment Earnings		40		15	
Miscellaneous		8		15	
Total Revenues	\$	1,811	\$	1,771	
Expenses:					
General Administration	\$	384	\$	312	
County Judge		79		71	
County & District Clerk		102		82	
Treasurer		47		42	
Tax Assessor Collector		84		68	
County Attorney		96		88	
Justice of Peace #1		43		40	
Justice of Peace #2		36		33	
County Sheriff		185		194	
Extension Services		69		55	
Courthouse Operations and Maintenance		64		63	
Road and Bridge		492		435	
District Court and Jurors		8		5	
Total Expenses	\$	1,689	\$	1,488	
Increase in Net Position	\$	122	\$	283	
Beginning Net Position		2,521		2,315	
Prior Period Adjustment				(77)	
Ending Net Position	\$	2,643	\$	2,521	

# FINANCIAL ANALYSIS OF THE COUNTY'S FUNDS

As of the end of the fiscal year, the County's General Fund reported a fund balance of \$1,635,077, an increase of \$165,382 over the prior year. The unassigned fund balance is \$1,533,191 and is available for spending at the government's discretion.

As a measure of the fund's liquidity, it may be useful to compare unassigned fund balances to total fund expenditures. Unassigned fund balances represent 129.3% of total General Fund expenditures.

**General Fund Budgetary Highlights** - At the end of the year, actual expenditures were \$299,119 under final budgeted amounts. Actual revenues were over final budgeted amounts by \$43,756.

# CAPITAL ASSETS AND DEBT ADMINISTRATION

Capital Assets — As of September 30, 2019, the County had invested \$1.5 million in a broad range of capital assets, including buildings and improvements and machinery and equipment.

Events affecting capital assets during the year were:

• Completed sprinkler system for courthouse landscaping, added precinct equipment, added a sheriff's vehicle, and completed a seal coat project around courthouse and for 13<sup>th</sup> street.

More detailed information about the County's capital assets can be found on page 26.

Briscoe County's (in thous	Capital	Assets		
(in tious	anus)	Governme	ntal Ac	ctivities,
		2019		2018
Buildings and Improvements	\$	404	\$	329
Machinery and Equipment		1,136		1,068
Total	\$	1,540	\$	1,397
Total Accumulated Depreciation	\$	1,055	\$	949
Net Capital Assets	\$	485	\$	448

Table A-3

Long-Term Debt — The County had no debt at September 30, 2019.

# ECONOMIC FACTORS AND NEXT YEAR'S BUDGETS AND RATES

- The appraised value used for the 2019-2020 budget preparation is estimated to be \$209,064,725, up 9% from 2018.
- The tax rate established for 2019 is \$0.57, the same as in 2018.
- Inflationary trends in the region compare favorably to national indices.

These factors and others were taken into consideration when preparing the General Fund budget for the 2019 fiscal year.

Amounts available for appropriation in the General Fund budget are \$1,489,340, an increase of 8% over the 2018-2019 budget of \$1,377,925. The majority of the increase is related to an increase in property tax revenues. Property tax revenue is expected to increase by \$101,461 due to an increase in taxable value and an unchanged tax rate.

Budgeted expenditures are expected to increase approximately 10% to \$1,605,643.

If these estimates are realized, the County's budgetary General Fund balance is expected to decrease by \$116,303.

# CONTACTING THE COUNTY'S FINANCIAL MANAGEMENT

This financial report is designed to provide our citizens, taxpayers, customers, investors, and creditors with a general overview of the County's finances and to demonstrate the County's accountability for the money it receives. Questions concerning any of the information provided in this report or requests for additional financial information should be directed to the Office of the Briscoe County Treasurer, County Courthouse, P.O. Box 674, Silverton, Texas 79257.

# **BASIC FINANCIAL STATEMENTS**

# -11-BRISCOE COUNTY, TEXAS

Exhibit A-1

# STATEMENT OF NET POSITION SEPTEMBER 30, 2019

	-	Primary Government Governmental Activities
ASSETS: Cash and Cash Equivalents	\$	2,161,251
Interest Receivable	Ψ	9,019
Taxes and Accounts Receivables, net		7,853
Office Receivables, net		27,262
Prepaid Expenses		18,484
Noncurrent Assets		
Capital Assets (Net of Accumulated Depreciation):		
Buildings and Improvements		284,841
Machinery and Equipment	_	200,487
Total Assets	\$	2,709,197
DEFERRED OUTFLOWS OF RESOURCES:		
Pension Plan - Employer Contributions Made After Measurement Period	\$	32,708
Pension Plan - Assumption Changes		8,050
Pension Plan - Difference in Projected and Actual Earnings		142,436
OPEB Plan - Employer Contributions Made After Measurement Period	_	2,289
Total Deferred Outflows of Resources	\$	185,483
LIABILITIES:		
Accounts Payable	\$	49,334
Noncurrent Liabilities		
Net Pension Liability		117,248
Total OPEB Liability	_	73,998
Total Liabilities	\$	240,580
DEFERRED INFLOWS OF RESOURCES:		
Pension Plan - Difference in Expected and Actual Experience	\$	4,759
OPEB Plan - Assumption Changes		4,081
OPEB Plan - Difference in Expected and Actual Experience	_	2,546
Total Deferred Inflows of Resources	\$	11,386
NET POSITION:		
Net Investment in Capital Assets	\$	485,328
Restricted For:		
Enabling Legislation		83,402
Road and Bridge		447,434
Jury Fund		56,909
Unrestricted	-	1,569,641
Total Net Position	\$	2,642,714

The accompanying notes are an integral part of this statement.

#### -12-BRISCOE COUNTY, TEXAS

Exhibit A-2

# STATEMENT OF ACTIVITIES FOR THE YEAR ENDED SEPTEMBER 30, 2019

			-	Progran	n Re	venues	_	Net (Expense) and Changes in Net Position
				Fines, Fees &		Operating		Primary Gov.
				Charges for		Grants &	(	Governmental
	_	Expenses	-	Services	-	Contributions	_	Activities
Functions/Programs								
PRIMARY GOVERNMENT:								
Governmental Activities								
General Administration	\$	383,970	\$		\$	5,031	\$	(378,939)
County Judge		79,031				25,305		(53,726)
County & District Clerk		101,918		41,595				(60,323)
Treasurer		47,351						(47,351)
Tax Assessor Collector		84,091		7,349				(76,742)
County Attorney		95,896				23,333		(72,563)
Justice of Peace #1		43,475		57,281				13,806
Justice of Peace #2		36,303		47,951				11,648
County Sheriff		184,975		799		796		(183,380)
Extension Services		68,992						(68,992)
Courthouse Operations and Maintenan	се	63,504						(63,504)
Road and Bridge		491,841		121,879		41,464		(328,498)
District Court		7,184				2,720		(4,464)
Jurors	_	605	-		-		_	(605)
Total Governmental Activities	\$_	1,689,136	\$	276,854	\$	98,649	\$_	(1,313,633)
	Gene	eral Revenues:						
	F	Property Taxes					\$	1,087,844
	(	Other Taxes						299,700
	I	nvestment Earn	ings	;				39,854
	ſ	Miscellaneous Ir	ncom	ne				8,211
			Tota	l General Rever	nues		\$	1,435,609
	Chan	ige in Net Positi	on				\$	121,976
		osition - Beginr						2,520,738
		Position - Ending	-				\$	2,642,714

#### -13-BRISCOE COUNTY, TEXAS

Exhibit A-3

#### BALANCE SHEET GOVERNMENTAL FUNDS SEPTEMBER 30, 2019

	_	Major Fund General Fund	Ro	Major Fund bad and Bridge Fund	G	Nonmajor overnmental Fund Jury Fund	6	Total Governmental Funds
ASSETS: Cash and Cash Equivalents	\$	1,647,533	\$	456.946	\$	56.772	\$	2,161,251
Taxes Receivable. net	φ	7.853	φ	430,940	φ	50,772	φ	7.853
Other Receivables		8,052		830		137		9,019
Prepaid Expenses		18,484		000		157		18,484
Total Assets	\$	1,681,922	\$	457,776	\$	56,909	\$	2,196,607
Total Abooto	-	1,001,022	-	101,110	-	00,000	-	2,100,001
LIABILITIES:								
Accounts Payable	\$	38,992	\$	10,342	\$		\$	49,334
Total Liabilities	\$	38,992	\$	10,342	\$	0	\$	49,334
DEFERRED INFLOWS OF RESOURCES: Unavailable Revenue - Property Taxes Total Deferred Inflows of Resources	\$	7,853 7,853	\$	0	\$ \$	0	\$ \$	7,853 7,853
FUND BALANCES:								
Nonspendable: Prepaid Expenses	\$	18.484	\$		\$		\$	18,484
Restricted For:	φ	10,404	φ		φ		φ	10,404
Enabling Legislation		83,402						83,402
Road and Bridge		00,402		447,434				447,434
Jury Fund				111,101		56,909		56,909
Unassigned:						,		,
Reported in the General Fund		1,533,191						1,533,191
Total Fund Balances	\$	1,635,077	\$	447,434	\$	56,909	\$	2,139,420
Total Liabilities, Deferred Inflows of								
Resources, and Fund Balances	\$	1,681,922	\$	457,776	\$	56,909	\$	2,196,607

# -14-BRISCOE COUNTY, TEXAS

Exhibit A-4

# RECONCILIATION OF THE GOVERNMENTAL FUNDS BALANCE SHEET TO THE STATEMENT OF NET POSITION SEPTEMBER 30, 2019

Total Fund Balances - Governmental Funds Balance Sheet	\$ 2,139,420
Amounts reported for governmental activities in the Statement of Net Position (SNP) are different because:	
The net investment in capital assets used in governmental activities are not financial resources and therefore are not reported in governmental funds.	485,328
Net pension liability and deferred outflows and inflows of resources are not recognized in the governmental funds.	61,187
Total OPEB liability and deferred outflows and inflows of resources are not recognized in the governmental funds.	(78,336)
Revenues unavailable to pay for current period expenditures are deferred in the funds.	7,853
To record the Justice of the Peace and County/Dist. Clerk Fines.	 27,262
Net Assets of Governmental Activities - Statement of Net Position	\$ 2,642,714

#### -15-BRISCOE COUNTY, TEXAS

Exhibit A-5

#### STATEMENT OF REVENUES, EXPENDITURES, AND CHANGES IN FUND BALANCES GOVERNMENTAL FUNDS FOR THE YEAR ENDED SEPTEMBER 30, 2019

	_	Major Fund General Fund		Roa	Major Fund ad and Bridge Fund	-	Nonmajor Governmental Fund Jury Fund	0	Total Governmental Funds
Revenue:	•	000.045	<i>•</i>		007 404	•		•	4 000 470
Property Taxes	\$	883,045	\$	5	207,134	\$		\$	1,090,179
Other Taxes		242,757			56,943				299,700
License and Permits					111,406				111,406
Intergovernmental Revenue and Grants		57,185			41,464				98,649
Charges for Services					10,474				10,474
Fines and Fees		134,664							134,664
Investment Earnings		26,064			12,488		1,302		39,854
Rents and Royalties		6,000							6,000
Other Revenue		1,759			200	_	252		2,211
Total Revenues	\$	1,351,474	\$	S	440,109	\$_	1,554	\$	1,793,137
Expenditures: Current:									
General Administration	\$	370,772	\$	5		\$		\$	370,772
County Judge	Ŷ	74,721	Ť			Ŧ		Ŧ	74,721
County & District Clerk		97,247							97,247
Treasurer		44,875							44,875
Tax Assessor Collector		81,373							81,373
County Attorney		90,197							90,197
Justice of Peace #1		41,161							41,161
Justice of Peace #2		34,420							34,420
County Sheriff		182,691							182,691
Extension Services		63,311							
Courthouse Operations and Maintenance		97,535							63,311 97,535
Road and Bridge		97,555			489.800				489,800
District Court		7 404			409,000				469,600 7,184
		7,184							,
Jurors	<u> </u>	605	<i>•</i>	. —	100.000	<u> </u>		<u> </u>	605
Total Expenditures	\$	1,186,092	\$		489,800	\$_	0	\$	1,675,892
Excess of Revenues	•					•		•	
Over Expenditures	\$	165,382	\$	;	(49,691)	\$_	1,554	\$	117,245
Net Change in Fund Balances	\$	165,382	\$	6	(49,691)	\$	1,554	\$	117,245
Fund Balances - Beginning		1,469,695			497,125	_	55,355	_	2,022,175
Fund Balances - Ending	\$	1,635,077	\$	š	447,434	\$_	56,909	\$	2,139,420

#### -16-BRISCOE COUNTY, TEXAS

# RECONCILIATION OF THE STATEMENT OF REVENUES, EXPENDITURES, AND CHANGES IN FUND BALANCES TO THE STATEMENT OF ACTIVITIES FOR THE YEAR ENDED SEPTEMBER 30, 2019

Net Change in Fund Balances - Total Governmental Funds	\$	117,245
Amounts reported for governmental activities in the Statement of Activities (SOA) are different because:		
Current year capital outlay payments are expenditures in the Fund Financial Statements, but they should be shown as increases in capital assets in the Government-Wide Financial Statements. The net effect of removing the current year capital outlay is an increase to net position.		143,270
position.		143,270
Depreciation is not recognized as an expense in governmental funds since it does not require the use of current financial resources. The net effect of the current year's		
depreciation is a decrease to net position.		(105,778)
Net change in pension expense to convert amounts paid in for the governmental funds to accrued pension expense for governmental activities.		(49,087)
Net change in OPEB expense to convert amounts paid in for the governmental funds to accrued OPEB expense for governmental activities.		(1,649)
To record the change in the Justice of the Peace and County/Dist. Clerk fines receivable.		20,310
Certain property tax revenues are deferred in the funds. This is the change in these amounts this year.	_	(2,335)
Change in Net Position of Governmental Activities - Statement of Activities	\$	121,976

Exhibit A-6

# -17-BRISCOE COUNTY, TEXAS

Exhibit A-7

# STATEMENT OF FIDUCIARY NET POSITION FIDUCIARY FUNDS SEPTEMBER 30, 2019

	Agency Fund	
ASSETS:		
Current Assets		
Cash and Cash Equivalents	\$ 21,906	
Total Current Assets	\$ 21,906	
LIABILITIES:		
Current Liabilities		
Due to Others	\$ 21,906	
Total Current Liabilities	\$ 21,906	

The accompanying notes are an integral part of this statement.

NOTES TO FINANCIAL STATEMENTS

#### -18-BRISCOE COUNTY, TEXAS

# NOTES TO FINANCIAL STATEMENTS FOR THE FISCAL YEAR ENDED SEPTEMBER 30, 2019

#### I. SUMMARY OF SIGNIFICANT ACCOUNTING POLICIES

# A. REPORTING ENTITY

The authority of county governments and their specific functions and responsibilities are created by and are dependent upon laws and legal regulations of the Texas State Constitution and V.A.C.S. Briscoe County, Texas (the County) operates under a county judge/commissioners court type of government as provided by state statute.

The accounting and reporting framework and the more significant accounting principles and practices are discussed in subsequent sections of this note. The remainder of the notes are organized to provide explanations, including required disclosures, of the County's financial activities for the fiscal year ended September 30, 2019.

The County is a body, corporate and political, which performs all local government functions within its jurisdiction. The County is governed by an elected County Judge and four County Commissioners elected from individual precincts. The Judge and four Commissioners form the governing body, the Commissioners' Court. Various branches of the County government are led by duly elected officials who serve in their positions. These other elected officials are responsible only to the voters for their performance and for the operations of their individual offices but must seek budget approval from the Commissioners' Court. There are no component units (other governmental entities) over which the County exercises significant controls or has oversight responsibility.

#### **B. GOVERNMENT-WIDE AND FUND FINANCIAL STATEMENTS**

The Statement of Net Position and the Statement of Activities are Government-Wide Financial Statements. They report information on all of the Briscoe County non-fiduciary activities with most of the interfund activities removed. Governmental activities include programs supported primarily by taxes, fines and fees, grants, and other intergovernmental revenues.

The Statement of Activities presents a comparison between expenses and program revenues for each function of the County's governmental activities. Direct expenses are those that are specifically associated with a program or function and, therefore, are clearly identifiable to a particular function. Program revenues include a) fees, fines, and charges paid by the recipients of goods or services offered by the program, and b) grants and contributions that are restricted to meeting the operational or capital requirements of a particular program. Revenues that are not classified as program revenues, including all taxes, are presented as general revenues.

Interfund activities between governmental funds appear as due to/due from on the Governmental Fund Balance Sheet and as other resources and other uses on the Governmental Fund Statement of Revenues, Expenditures and Changes in Fund Balance. All interfund transactions between governmental funds are eliminated on the Government-Wide Statements. Interfund activities between governmental funds and fiduciary funds remain as due to/due from on the Government-Wide Statement of Activities.

#### -19-BRISCOE COUNTY, TEXAS

# NOTES TO FINANCIAL STATEMENTS FOR THE FISCAL YEAR ENDED SEPTEMBER 30, 2019

The fund financial statements provide reports on the financial condition and results of operations for two fund categories – governmental and fiduciary. Since the resources in the fiduciary funds cannot be used for the County operations, they are not included in the Government-Wide Financial Statements. The County considers some governmental funds major and reports their financial condition and results of operations in a separate column.

# C. MEASUREMENT FOCUS, BASIS OF ACCOUNTING, AND FINANCIAL STATEMENT PRESENTATION

The Government-Wide Financial Statements use the economic resources measurement focus and the accrual basis of accounting. Revenues are recorded when earned and expenses are recorded when a liability is incurred, regardless of the timing of the related cash flows. Property taxes are recognized as revenue in the year for which they are levied. Grants and similar items are recognized as revenue as soon as all eligibility requirements imposed by the provider have been met.

Governmental fund financial statements use the current financial resources measurement focus and the modified accrual basis of accounting. With this measurement focus, only current assets, current liabilities and fund balances are included on the balance sheet. Operating statements of these funds present net increases and decreases in current assets (i.e., revenues and other financing sources and expenditures and other financing uses).

Under the modified accrual basis of accounting, revenues are recognized in the accounting period in which they become measurable and available. Available means collectible within the current period or expected to be collected within 60 days after year end and be used to pay liabilities of the current period. Expenditures are generally recognized in the accounting period in which the fund liability is incurred, if measurable. Exceptions to this general rule include principal and interest on general long-term obligations, which are recognized when due. This exception is in conformity with generally accepted accounting principles. Agency funds are purely custodial (assets equal liabilities) and thus do not involve measurement of results of operations.

Property tax revenues and sales tax receipts are considered measurable and available when collected by the respective intermediary collecting agency and recognized as revenue at that time. Property tax revenues are considered measurable at the time of levy and are recognized as deferred revenue and taxes receivable, net of an allowance for estimated uncollectible taxes, at that time. Property tax revenues are considered available if collected within 60 days subsequent to year end. However, the amount of taxes collected in the period 60 days subsequent to year end are considered immaterial and not recorded as current year revenue. All tax collections expected to be received subsequent to year end are, therefore, reported as deferred revenues. Licenses and permits, fines and forfeits, and miscellaneous revenues are recorded as revenues when received in cash because they are generally not measurable until actually received. Investment earnings are recorded on the accrual basis in all funds.

#### -20-BRISCOE COUNTY, TEXAS

# NOTES TO FINANCIAL STATEMENTS FOR THE FISCAL YEAR ENDED SEPTEMBER 30, 2019

Intergovernmental revenues are recorded on a basis applicable to the legal and contractual requirements of the individual grant programs. If funds must be expended on the specific purpose or project before any amounts will be paid to the County, revenues are recognized as the expenditures or expenses are recorded. If funds are virtually unrestricted and irrevocable, except for failure to comply with required compliance requirements, revenues are recognized when received or susceptible to accrual. Federal and State grants awarded on the basis of entitlement periods are recorded as intergovernmental receivables and revenues when entitlement occurs. All other federal reimbursable-type grants are recorded as intergovernmental receivables and revenues when the related expenditures are incurred.

Fiduciary Funds are accounted for on a flow of economic resources measurement focus and utilize the accrual basis of accounting. This basis of accounting recognizes revenues in the accounting period in which they are earned and become measurable and expenses in the accounting period in which they are incurred and become measurable.

# D. FUND ACCOUNTING

The County applies GASB Statement No. 54, Fund Balance Reporting and Governmental Fund Type Definitions for the fiscal year ended September 30, 2019. This Statement establishes criteria for classifying governmental fund balances into specifically defined classifications. Classifications are hierarchical and are based primarily on the extent to which the County is bound to honor constraints on the specific purposes for which the amounts in the funds may be spent. Application of the Statement requires the County to classify and report amounts in the appropriate fund balance classifications. The County's accounting and finance policies are used to interpret the nature and/or requirements of the funds and their corresponding assignment of restricted, committed, assigned, or unassigned. From interpretation of the adopted policy, the County will spend its fund in the following order: Committed, Assigned, and Unassigned, if more than one classification of fund balance is available.

The County reports the following classifications:

*Nonspendable Fund Balance* – Nonspendable fund balances are amounts that cannot be spent because they are either (a) not in spendable form – such as inventory or prepaid insurance or (b) legally or contractually required to be maintained intact – such as a trust that must be retained in perpetuity.

*Restricted Fund Balance* – Restricted fund balances are restricted when constraints placed on the use of resources are either (a) externally imposed by creditors, grantors, contributors, or laws or regulations of other governments or (b) imposed by law through constitutional provisions or enabling legislation.

Restrictions are placed on fund balances when legally enforceable legislation establishes the County's right to assess, levy, or charge fees to be used for a specific purpose – such as the County's property tax revenue for debt service requirements, which must be used to repay debt. Legal enforceability means that the County can be compelled by an external party to use resources created by enabling legislation only for the purposes specified by the legislation.

*Committed Fund Balance* – Committed fund balances are amounts that can only be used for specific purposes as a result of constraints imposed by the Commissioners' Court. Committed amounts cannot be used for any other purposes unless the Council removes those constraints by taking the same type of

#### -21-BRISCOE COUNTY, TEXAS

# NOTES TO FINANCIAL STATEMENTS FOR THE FISCAL YEAR ENDED SEPTEMBER 30, 2019

actions (legislation, resolution, and ordinance). Committed fund balances include non-liquidated encumbrances at year end that are carried forward to the next fiscal year. Amounts in the committed fund balance classification may be used for other purposes with appropriate due process by the Commissioners' Court. Committed fund balances differ from restricted balances because the constraints on their use do not come from outside parties, constitutional provisions, or enabling legislation.

Assigned Fund Balance – Assigned fund balances are amounts that are constrained by the County's intent to be used for specific purposes, but are neither restricted nor committed. Intent is expressed by (a) the County Treasurer or (b) an appointed body or official to which the Commissioners' Court has delegated the authority to assign, modify, or rescind amounts to be used for specific purposes.

Assigned fund balance includes (a) all remaining amounts that are reported in governmental funds (other than the General Fund) that are not classified as nonspendable, restricted, or committed, and (b) amounts in the General Fund that are intended to be used for a specific purpose. Specific amounts that are not restricted or committed in a special revenue, capital projects, debt service, or permanent fund, are assigned for purposes in accordance with the nature of their fund type. Assignment with the General Fund conveys that the intended use of those amounts is for specific purposes that are narrower than the general purposes of the County itself.

*Unassigned Fund Balance* – Unassigned fund balance is the residual classification for the General Fund. This classification represents General Fund balance that has not been assigned to other funds, and that has not been restricted, committed, or assigned to specific purposes within the General Fund.

The accounts of the County are organized on the basis of funds, each of which is considered a separate accounting entity. The operations of each fund are accounted for with a separate set of self-balancing accounts that comprise its assets, liabilities, fund balances, revenues, and expenditures or expenses, as appropriate. Government resources are allocated to and accounted for in individual funds based upon the purposes for which they are to be spent and the means by which spending activities are controlled. County funds do not include funds held by County offices, which are not yet remitted to the County Treasurer. County funds are amounts which have been received by the County Treasurer and which are subject to control by the Commissioners' Court. These various County funds, which are reported as Governmental Funds in the financial statements of this report, are grouped into three fund types: General Fund, Road and Bridge Fund, and Special Revenue Funds. The remaining funds held by other County offices are reported as Fiduciary Funds and are not subject to control by the Commissioner's Court.

The County maintains the following funds:

#### Major Governmental Fund:

General Fund – The General Fund is the general operating fund of the County. It is used to account for all financial resources except those required to be accounted for in another fund.

Road and Bridge Fund – The Road and Bridge Fund is a special revenue fund that is used to account for the operation, repair and maintenance of roads and bridges within the County.

#### -22-BRISCOE COUNTY, TEXAS

# NOTES TO FINANCIAL STATEMENTS FOR THE FISCAL YEAR ENDED SEPTEMBER 30, 2019

#### Non-Major Governmental Funds:

Special Revenue Funds – Special Revenue Funds are used to account for the proceeds of specific revenue sources (other than special assessments, expendable trusts, or major capital projects) that are legally restricted to expenditures for specified purposes, or designated to finance particular functions or activities of the County.

#### Fiduciary Funds:

Fiduciary Funds, which include funds held by County offices, also are used to account for assets held by the County in a trustee capacity or as an agent for individuals, private organizations, other government, and/or other funds. These include Agency Funds. Agency Funds are custodial in nature (assets equal liabilities) and do not involve measurement of results of operations. Formal budgetary accounting is not required for Fiduciary Funds.

# E. DEFERRED OUTFLOWS/INFLOWS OF RESOURCES

In addition to assets and liabilities, the Statement of Net Position will sometimes report a separate section for deferred outflows of resources and deferred inflows of resources. Deferred outflows of resources, represents a consumption of net position that applies to a future period(s) and so will not be recognized as an outflow of resources (expense/expenditure) until then.

In addition to liabilities, the Balance Sheet/Statement of Net Position will sometimes report a separate section for deferred inflows of resources. This separate financial statement element, *deferred inflows of resources*, represents an acquisition of fund balance/net position that applies to a future period(s) and so will not be recognized as an inflow of resources (revenue) until that time.

#### F. OTHER ACCOUNTING POLICIES

- 1. The County considers all highly liquid investments purchased with an original maturity of three months or less to be cash equivalents.
- 2. Capital assets include buildings and improvements and machinery and equipment and are reported in the applicable governmental activities columns in the Government-Wide Financial Statements. Capital assets are defined by the County as assets with an initial, individual cost of more than \$5,000 and an estimated useful life in excess of two years. Such assets are recorded at historical cost or estimated historical cost if purchased or constructed. Donated capital assets are recorded at estimated fair market value at the date of donation.

The costs of normal maintenance and repairs that do not add to the value of the asset or materially extend assets lives are not capitalized. Major outlays for capital assets and improvements are capitalized as projects are constructed.

#### -23-BRISCOE COUNTY, TEXAS

# NOTES TO FINANCIAL STATEMENTS FOR THE FISCAL YEAR ENDED SEPTEMBER 30, 2019

Buildings, vehicles, furniture, and equipment of the County are depreciated using the straight-line method over the following estimated useful lives:

Assets	Years
Buildings and Improvements	100-15
Machinery and Equipment	7-10

3. The County provides statutory workers' compensation insurance for its employees through Texas Association of Counties (TAC), a risk management pool.

# II. PROPERTY TAX

Property taxes are levied by October 1st in conformity with Subtitle E, Texas Property Tax Code. Taxes are due on receipt of the tax bill and are delinquent if not paid before February 1st of the year following the year in which imposed. On January 1st of each year, a tax lien attaches to property to secure the payment of all taxes, penalties, and interest ultimately imposed.

Legislation was passed in 1979 and amended in 1981 by the Texas Legislature that affects the methods of property assessment and tax collection in the County. This legislation, with certain exceptions, exempts intangible personal property, household goods, and family-owned automobiles from taxation. In addition, this legislation creates a "Property Tax Code" and provides, among other things, for the establishment of county wide Appraisal Districts and for the State Property Tax Board, which commenced operation in January of 1980.

Briscoe County Appraisal District appraises property values in the County. The Briscoe County Tax Assessor - Collector assesses and collects the County's property taxes. The County is required under the Property Tax Code to assess all property within the Appraisal District on the basis of 100% of its appraised value and is prohibited from applying any assessment ratios. Beginning January 1, 1984, the value of property within the Appraisal District must be reappraised every three years. The County may challenge appraised values established by the Appraisal District through various appeals and, if necessary, legal action. Under this legislation, the County continues to set tax rates on County property. However, if the effective tax rates for bonds and other contractual obligations and adjustments for new improvements, exceeds the rate for the previous year by more than eight percent, qualified voters of the County may petition for an election to determine whether to limit the tax rate to no more than eight percent above the effective tax rate of the previous year.

The County is permitted by Article 8, Section 9 of the State of Texas Constitution to levy taxes up to \$0.80 per \$100 of assessed valuation for general governmental services including the payment of principal and interest on general obligation long-term debt. A practical limitation on taxes levied for debt service is \$1.50 per \$100 of assessed valuation as established by the Attorney General of the State of Texas. The tax rates assessed for the year ended September 30, 2019 to finance maintenance and operations of the County was \$0.57 per \$100 of assessed valuation.

#### -24-BRISCOE COUNTY, TEXAS

# NOTES TO FINANCIAL STATEMENTS FOR THE FISCAL YEAR ENDED SEPTEMBER 30, 2019

The County's taxes on real property are a lien against such property until paid. The County may foreclose real property upon which it has a lien for unpaid taxes. Although the County makes little effort to collect delinquent taxes through foreclosure proceedings, delinquent taxes on property not otherwise collected are generally paid when there is a sale or transfer of the title on property.

# **III. DETAILED NOTES ON ALL FUNDS**

# A. DEPOSITS AND INVESTMENTS

#### Legal and Contractual Provisions Governing Deposits and Investments

The funds of the County must be deposited and invested under the terms of a contract, the contents of which are set out in the Depository Contract Law. The depository bank places approved pledged securities for safekeeping and trust with the County's agent bank in an amount sufficient to protect County funds on a day-to-day basis during the period of the contract. The pledge of approved securities is waived only to the extent of the depository bank's dollar amount of Federal Deposit Insurance Corporation (FDIC) insurance.

At September 30, 2019, the carrying amount of the County's deposits was \$2,161,251 and the bank balance was \$2,193,021.

The Public Funds Investment Act (Government Code Chapter 2256) contains specific provisions in the areas of investment practices, management reports and establishment of appropriate policies. Among other things, it requires the County to adopt, implement, and publicize an investment policy. That policy must address the following areas: (1) safety of principal and liquidity, (2) portfolio diversification, (3) allowable investments, (4) acceptable risk levels, (5) expected rates of return, (6) maximum allowable stated maturity of portfolio investments, (7) maximum average dollar-weighted maturity allowed based on the stated maturity date for the portfolio, (8) investment staff quality and capabilities, (9) and bid solicitation preferences for certificates of deposit. Statutes authorize the County to invest in (1) obligations of the U.S. Treasury, certain U.S. agencies, and the State of Texas, (2) certificates of deposit, (3) certain municipal securities, (4) money market savings accounts, (5) repurchase agreements, (6) bankers acceptances, (7) mutual funds, (8) investment pools, (9) guaranteed investment contracts, and (10) common trust funds. The Act also requires the County to have independent auditors perform test procedures related to investment practices as provided by the Act. The County is in substantial compliance with the requirements of the Act and with local policies.

The carrying value of investments (certificates of deposit), included in the County's deposits above, at September 30, 2019 was \$1,202,360.

Policies Governing Deposits and Investments:

In compliance with the Public Funds Investment Act, the County has adopted a deposit and investment policy.

#### -25-BRISCOE COUNTY, TEXAS

# NOTES TO FINANCIAL STATEMENTS FOR THE FISCAL YEAR ENDED SEPTEMBER 30, 2019

The policy does not address the following risk:

Custodial Credit Risk – Deposits: This is the risk that in the event of bank failure, the County's deposits may not be returned to it. The County was not exposed to custodial credit risk since its deposits at yearend and during the year ended September 30, 2019 were covered by depository insurance or by pledged collateral held by the County's agent bank.

The County's investments are certificates of deposits covered by pledged securities.

# **B. FAIR VALUE MEASUREMENT AND APPLICATION**

The County categorizes fair value measurements of investment assets and liabilities within the fair value hierarchy established by generally accepted accounting principles as mandated by GASB Statement No. 72. These investments are valued through industry standard practices for the respective type of security at a price that would be received to sell an asset or paid to transfer a liability in an orderly transaction between market participants at the measurement date.

The hierarchy classifications are based on the transparency of inputs to the valuation techniques used and should not be perceived as the particular investment's risk. These classifications are summarized into three broad levels, arranged from highest to lowest:

<u>Level 1</u> – Unadjusted inputs using quoted prices in active markets or exchanges for identical investments.

<u>Level 2</u> – Other significant observable inputs including quoted prices of securities that are comparable in coupon, rating, maturity and industry. Inputs other than quoted prices that are observable take into account operational, market, financial and non-financial factors (interest rates, yield curves, credit risk, and default rates) or other market corroborated inputs that are observable at commonly quoted intervals for the full term of the investment.

<u>Level 3</u> – Significant inputs that are not observable and cannot be corroborated by observable market data (assumptions, cash flows or earnings multiples). In instances where inputs used to measure fair value fall into different levels in the fair value hierarchy, fair value measurements in their entirety are categorized based on the lowest level input that is significant to the valuation. The assessment of the significance of particular inputs to their fair value measurements requires judgment and considers factors specific to each asset.

The County's certificates of deposit are measured at cost and are considered Level 1 investments.

#### -26-BRISCOE COUNTY, TEXAS

# NOTES TO FINANCIAL STATEMENTS FOR THE FISCAL YEAR ENDED SEPTEMBER 30, 2019

# C. DISAGGREGATION OF RECEIVABLES AND PAYABLES

In the Government-Wide Statement of Net Position, the County reported the following receivables:

	_	Balance	_	Allowance	 Net
Taxes and Accounts Receivables	\$	26,026	\$	18,173	\$ 7,853
Interest Receivable		9,019			9,019
Office Receivables		57,203		29,941	 27,262
	\$	92,248	\$	48,114	\$ 44,134

Payables at September 30, 2019 were as follows:

	Accounts Payable
General Fund	\$ 38,992
Road and Bridge	10,342
	\$ 49,334

# D. CAPITAL ASSET ACTIVITY

Capital asset activity for the County for the year ended September 30, 2019 was as follows:

Depresiable Assets	 Balance October 1, 2018	 Additions	Reti	rements	S	Balance eptember 30, 2019
Depreciable Assets Buildings and Improvements Machinery and Equipment	\$ 328,968 1,068,109	\$ 75,070 68,200	\$		\$	404,038 1,136,309
Total Depreciable Assets	\$ 1,397,077	\$ 143,270	\$	0	\$	1,540,347
Less Accumulated Depreciation Buildings and Improvement Machinery and Equipment	\$ 92,950 856,291	\$ 26,247 79,531	\$		\$	119,197 935,822
Total Accumulated Depreciation	\$ 949,241	\$ 105,778	\$	0	\$	1,055,019
Governmental Activities Capital Assets, Net	\$ 447,836	\$ 37,492	\$	0	\$	485,328

#### -27-BRISCOE COUNTY, TEXAS

# NOTES TO FINANCIAL STATEMENTS FOR THE FISCAL YEAR ENDED SEPTEMBER 30, 2019

Current year depreciation expense was charged to governmental functions as follows:

General Administration	\$ 13,198
County Sheriff	14,680
Extension Services	3,897
Courthouse Operations and Maintenance	19,295
Road and Bridge	 54,708
Total Depreciation Expense	\$ 105,778

# E. RISK MANAGEMENT

#### Workers' Compensation

During the year ended September 30, 2019, employees of the County were covered by a workers' compensation plan administered by TAC. The County paid a contribution of \$7,678 for the year ended September 30, 2019. These figures are subject to change based upon actual payroll figures.

#### Health Care

During the year ended September 30, 2019, employees of the County were covered by a health insurance plan (the Plan). The County paid 100% of each employee's monthly premium. Employees, at their option, authorized payroll withholdings to pay premiums for dependents. All premiums were paid to TAC. The cost to the County for the year ended September 30, 2019 was \$118,778.

#### F. RETIREMENT PENSION PLAN

#### Plan Description:

The County provides retirement, disability and death benefits for all of its full time employees through a non-traditional defined benefit pension plan in TCDRS. The Board of Trustees of TCDRS is responsible for the administration of the statewide agent multiple-employer public employee retirement system consisting of 781 nontraditional defined benefit pension plans. TCDRS in the aggregate issues a Comprehensive Annual Financial Report (CAFR) on a calendar basis. The CAFR is available upon written request from the Board of Trustees at P.O. Box 2034, Austin, Texas 78768-2034.

The plan provisions are adopted by the governing body of the employer, within the options available in the Texas state statutes governing TCDRS. Members can retire at ages 60 and above with eight or more years of service, with 30 years of service regardless of age, or when the sum of their age and years of service equals 75 or more. Members are vested after eight years of service.

Members are vested after eight years of service but must leave their accumulated contributions in the plan to receive any employer-financed benefit. Members who withdraw their personal contributions in a lump sum are not entitled to any amounts contributed by their employer.

#### -28-BRISCOE COUNTY, TEXAS

# NOTES TO FINANCIAL STATEMENTS FOR THE FISCAL YEAR ENDED SEPTEMBER 30, 2019

Benefit amounts are determined by the sum of the employee's contributions to the plan, with interest, and employer-financed monetary credits. The level of these monetary credits is adopted by the governing body of the employer within the actuarial constraints imposed by the Texas state statutes governing TCDRS so that the resulting benefits can be expected to be adequately financed by the employer's commitment to contribute. At retirement, death, or disability, the benefit is calculated by converting the sum of the employee's accumulated contributions and the employer-financed monetary credits to a monthly annuity using annuity purchase rates prescribed by the Texas state statutes governing TCDRS.

#### Pension Plan Fiduciary Net Position:

Detailed information about the TCDRS fiduciary net position is available in a separately-issued CAFR that includes financial statements and required supplementary information mentioned in the above section.

The information provided by TCDRS shows the following information regarding the Pension Plan fiduciary net position for the County as of December 31, 2018.

Net Pension Liability	 Total
Total Pension Liability	\$ 2,411,530
Less: Plan Fiduciary Net Position	 (2,294,282)
Net Pension Liability (Asset)	\$ 117,248
Net Position as Percentage of Total Pension Liability	95.14%

#### Benefits Provided:

TCDRS provides service and disability retirement, as well as death and survivor benefits, to eligible employees (and their beneficiaries). The normal service retirement is at age 60 with eight years of credited service, when the sum of the member's age and years of credited service equals 75 or more years, or after 30 years of service regardless of age. There are no automatic post-employment benefit changes; including automatic COLAs. Ad hoc post-employment benefit changes, including ad hoc COLAs can be granted by the Texas Legislature as noted in the Plan description above.

#### Contributions:

The plan is funded by monthly contributions from employee deposits and from employer contributions based on the covered payroll of employee members. Under the variable rate plan provisions, the contribution rate of the employer is actuarially determined annually. The required contribution was determined as part of the December 31, 2018 actuarial valuation using the entry age actuarial cost method.

#### -29-BRISCOE COUNTY, TEXAS

# NOTES TO FINANCIAL STATEMENTS FOR THE FISCAL YEAR ENDED SEPTEMBER 30, 2019

The actuarial assumptions at December 31, 2018 included (a) an eight percent investment rate of return (net of administrative expenses), and (b) a projected salary increase of 4.90%. Both (a) and (b) included an inflation component of 2.75%. The actuarial value of assets was determined using techniques that spread the effects of short-term volatility in the market value of investments over a five-year period.

The employer contribution rate was 6.28% for 2018. The deposit rate payable by employee members is the rate of seven percent as adopted by the governing body of the employer. The employee deposit rate and the employer contribution rate may be changed by the governing body of the employer within the options available in the Texas state statutes governing TCDRS.

	Contribution Rates			
	2019	2018		
Member	7.00%	7.00%		
Employer	6.43%	6.28%		
2018 Employer Contributions	\$	41,975		
2018 Member Contributions	\$	46,787		

#### Actuarial Assumptions:

The total pension liability in the December 31, 2018 actuarial valuation was determined using the following actuarial assumptions:

Valuation Date	December 31, 2018
Actuarial Cost Method	Entry Age Normal
Amortization Method	
Smoothing Period	5 years
Recognition Method	Non-asymptotic
Corridor	None
Remaining Amortization Period	11.7 years
Discount Rate	8.10%
Long-Term Expected Investment	
Rate of Return*	8.10%
Salary Increases*	3.25% - 4.90%
Payroll Growth Rate	0.50%

\* Includes Inflation of 2.75%

The actuarial methods and assumptions are primarily based on a study of the County's workforce and estimate of benefits it will pay its employees. The economic and demographic assumptions have been established based on the 2013 experience study for TCDRS, details of which can be found in the 2013 Investigation and Experience Report on the TCDRS website. The RP-2000 Active Employee Mortality Table was used with a four-year set forward.

#### -30-BRISCOE COUNTY, TEXAS

# NOTES TO FINANCIAL STATEMENTS FOR THE FISCAL YEAR ENDED SEPTEMBER 30, 2019

#### **Discount Rate:**

The discount rate used to measure the total pension liability was 8.10%. The projection of cash flows used to determine the discount rate assumed that contributions from plan members and those of the contributing employers and the non-employer contributing entity are made at the statutorily required rates. Based on those assumptions, the pension plan's fiduciary net position was projected to be available to make all future benefit payments of current plan members. Therefore, the long-term expected rate of return on pension plan investments was applied to all periods of projected benefit payments to determine the total pension liability. The long-term rate of return on pension plan investments is 8.10%. The long-term expected rate of return on pension plan investments ranges of expected future real rates of return (expected returns, net of pension plan investment expense and inflation) are developed for each major asset class. These ranges are combined to produce the long-term expected rate of return by weighting the expected future real rates of return by the target asset allocation percentage and by adding expected inflation.

		Long-Term
		Expected
	Target	Portfolio Real
Asset Class	Allocation	Rate of Return*
US Equities	10.50%	5.40%
Private Equity	18.00%	8.40%
Global Equities	2.50%	5.70%
International Equities - Developed	10.00%	5.40%
International Equities - Emerging	7.00%	5.90%
Investment-Grade Bonds	3.00%	1.60%
High-Yield Bonds	12.00%	4.39%
Direct Lending	11.00%	7.95%
Distressed Debt	2.00%	7.20%
REIT Equities	2.00%	4.15%
Master Limited Partnerships	3.00%	5.35%
Private Real Estate Partnerships	6.00%	6.30%
Hedge Funds	13.00%	3.90%
Total	100.00%	

Best estimates of geometric real rates of return for each major asset class included in the Systems target asset allocation as of December 31, 2018 are summarized below:

\* - Geometric real rates of return in addition to assumed inflation of 1.70%, per Cliffwater's 2019 capital market assumptions

#### -31-BRISCOE COUNTY, TEXAS

# NOTES TO FINANCIAL STATEMENTS FOR THE FISCAL YEAR ENDED SEPTEMBER 30, 2019

#### Discount Rate Sensitivity Analysis:

The following schedule shows the impact of the net pension liability if the discount rate used was one percent less than and one percent greater than the discount rate that was used (8.10%) in measuring the 2018 net pension liability.

		1% Decrease in			1% Increase in
	-	Discount Rate (7.1%)	 Discount Rate (8.1%)	-	Discount Rate (9.1%)
Total Pension Liability	\$	2,669,626	\$ 2,411,530	\$	2,187,752
Fiduciary Net Position		(2,294,282)	 (2,294,282)		(2,294,282)
Net Pension Liability / (Asset)	\$	375,344	\$ 117,248	\$	(106,530)

Pension Liabilities, Pension Expense, and Deferred Outflows of Resources and Deferred Inflows of Resources Related to Pensions:

At December 31, 2018, the County reported a liability of \$117,248 for its proportionate share of the TCDRS net pension liability.

The net pension liability was measured as of December 31, 2018 and the total pension liability used to calculate the net pension liability was determined by an actuarial valuation as of that date. The employer's proportion of the net pension liability was based on the employer's contributions to the pension plan relative to the contributions of all employers to the plan for the period January 1, 2018 through December 31, 2018.

For the plan year ended December 31, 2018, there were no changes in assumptions and plan provisions.

At December 31, 2018, the County reported its proportionate share of the TCDRS deferred outflows of resources and deferred inflows of resources related to pensions from the following sources:

	Deferred Outflows (Inflows) of Resources
Differences Between Expected and Actual Economic Experience	\$ (4,759)
Changes of Assumptions	8,050
Net Difference Between Projected and Actual Earnings	142,436
Contributions Paid to TCDRS Subsequent to the Measurement Date	32,708
Total	\$ 178,435

# -32-BRISCOE COUNTY, TEXAS

# NOTES TO FINANCIAL STATEMENTS FOR THE FISCAL YEAR ENDED SEPTEMBER 30, 2019

The net amounts of the employer's balances of deferred outflows and inflows related to pensions will be recognized in pension expense as follows:

	_	Pension Expense Amount
2019	\$	93,146
2020		19,194
2021		19,637
2022		46,458
2023		0
Thereafter		0

At December 31, 2018, the County reported deferred resource outflows and inflows for the TCDRS pension plan as follows:

	Out	Deferred Outflows (Inflows) of Resources	
Total Net Amounts as of December 31, 2017 Measurement Date Contributions Made Subsequent to the Measurement Date Contributions Made Prior to the Measurement Date	\$	17,963 32,708 (29,975)	
Net Deferred Outflows/(Inflows) related to the year ending December 31, 2018 Amortization of Deferred Outflows/(Inflows)		(23,973) 223,020 (65,281)	
Total Net Amounts as of December 31, 2018 Measurement Date	\$	178,435	

#### Pension Expense:

Pension expense for the plan for the year ended December 31, 2018 was \$93,794 and was calculated as follows:

	 Pension Expense
Service Cost	\$ 78,565
Interest on Total Pension Liability	184,412
Administrative Expenses	1,843
Member Contributions	(46,787)
Expected Investment Return Net of Investment Expenses	(188,998)
Amortization of Deferred Inflows and Outflows of Resources	65,281
Other	 (522)
Total Net Amounts as of December 31, 2018	\$ 93,794

## -33-BRISCOE COUNTY, TEXAS

# NOTES TO FINANCIAL STATEMENTS FOR THE FISCAL YEAR ENDED SEPTEMBER 30, 2019

## Employees Covered by Benefit Terms:

At the December 31, 2018 valuation and measurement date, the plan reported the following regarding employees covered by the benefit terms:

Inactive Employees or Beneficiaries Currently Receiving Benefits	19
Inactive Employees Entitled to but not Yet Receiving Benefits	30
Active Employees	29
Total Plan Employees	78

# G. POSTEMPLOYMENT BENEFITS OTHER THAN PENSIONS (OPEB)

## Plan Description:

The County participates in the Group Term Life (GTL) program for the TCDRS, which is a statewide, multiple-employer, public employee retirement system. All full-time and part-time non-temporary employees participate in the plan, regardless of the number of hours they work in a year and are eligible for the TCDRS pension plan. Only employers that have elected to participate in the GTL program are included in the OPEB plan.

#### Benefits Provided:

The plan provides a \$5,000 post-retirement death benefit to beneficiaries of service retirees and disability retirees of employers that have elected participation in the GTL program. The OPEB benefit is a fixed \$5,000 lump-sum benefit and no future increases are assumed in the benefit amount.

Contributions made to the retiree GTL program are held in the GTL fund. The GTL fund does not meet the requirements of a trust under Paragraph 4b of GASB75, as the assets of the GTL fund can be used to pay active GTL benefits which are not part of the OPEB plan. The contributions for retiree GTL coverage are assigned to the OPEB plan under GASB 75 and are used to determine the benefit payments shown in the changes in the total OPEB liability.

Benefit terms are established under the TCDRS Act. Participation in the retiree GTL program is optional and the employer may elect to opt out of (or opt into) coverage as of January 1 each year. The County's contribution rate for the retiree GTL program is calculated annually on an actuarial basis, and is equal to the cost of providing a one-year death benefit equal to \$5,000.

## -34-BRISCOE COUNTY, TEXAS

# NOTES TO FINANCIAL STATEMENTS FOR THE FISCAL YEAR ENDED SEPTEMBER 30, 2019

## Employees Covered by Benefit Terms:

At the December 31, 2018 valuation and measurement date, the following employees were covered by the benefit terms:

Inactive Employees or Beneficiaries Currently Receiving Benefits	12
Inactive Employees Entitled to but not Yet Receiving Benefits	7
Active Employees	29
Total Plan Employees	48

## Total OPEB Liability:

The County's total OPEB liability of \$73,998 was measured as of December 31, 2018, and was determined by an actuarial valuation as of that date.

#### Actuarial Assumptions:

The total OPEB liability in the December 31, 2018 actuarial valuation was determined using the following actuarial assumptions:

Valuation Date Actuarial Cost Method	December 31, 2018 Entry Age Normal
Amortization Method	
Recognition of economic/demographic	Straight-Line
gains and losses and assuptions changes	Amortization over
or inputs	Expected Working
	Life
Investment Rate of Return (Discount Rate)	4.10%

The TCDRS GTL program is treated as unfunded OPEB plan because the GTL trust covers both actives and retirees and the assets are not segregated for these groups. Under GASB 75 (paragraph 155), the discount rate for an unfunded OPEB plan should be based on 20-year tax-exempt AA or higher Municipal Bonds. Therefore, a discount rate of 4.10% based on the 20 Year Bond GO Index published by bondbuyer.com is used as of the measurement date of December 31, 2018.

## -35-BRISCOE COUNTY, TEXAS

# NOTES TO FINANCIAL STATEMENTS FOR THE FISCAL YEAR ENDED SEPTEMBER 30, 2019

Mortality rates were based on the following criteria:

Depositing Members	90% of the RP-2014 Active Employee Mortality Table for males and 90% of the RP-2014 Active Employee Mortality Table for females, projected with 110% of the MP-2014 Ultimate scale after 2014.
Service Retirees, Beneficiaries and Non- Depositing Members	130% of the RP-2014 Healthy Annuitant Mortality Table for males and 110% of the RP-2014 Healthy Annuitant Mortality Table for females, both projected with 110% of the MP-2014 Ultimate scale after 2014.
Disabled Retirees	130% of the RP-2014 Disabled Annuitant Mortality Table for males and 115% of the RP-2014 Disabled Annuitant Mortality Table for females, both projected with 110% of the MP-2014 Ultimate scale after 2014.

All actuarial assumptions that determined the total OPEB liability as of December 31, 2018 were based on the results of an actuarial experience study for the period January 1, 2013 - December 31, 2016, except where required to be different by GASB 75.

#### Changes in the Total OPEB Liability:

Balance as of December 31, 2017	\$ 78,782
Changes for the year:	
Service Cost	4,178
Interest on Total OPEB Liability	2,801
Effect of Economic/Demographic Experience	(1,276)
Effect of Assumptions Changes or Inputs	(7,412)
Benefit Payments	 (3,075)
Balance as of December 31, 2018	\$ 73,998

Changes of assumptions or other inputs reflect a change in the discount rate from 3.44% in 2017 to 4.10% in 2018.

There were no changes of benefit terms that affected measurement of the total OPEB liability during the measurement period.

## -36-BRISCOE COUNTY, TEXAS

## NOTES TO FINANCIAL STATEMENTS FOR THE FISCAL YEAR ENDED SEPTEMBER 30, 2019

#### Sensitivity Analysis:

The following presents the Total OPEB Liability of the employer, calculated using the discount rate of 4.10%, as well as what the Total OPEB Liability would be if it were calculated using a discount rate that is 1 percentage point lower (3.10%) or 1 percentage point higher (5.10%) than the current rate. Note that the healthcare cost trend rate does not affect the Total OPEB Liability, so sensitivity to the healthcare cost trend rate is not shown.

	1% Decre		1% Increase in			
	Discount Rat	e (3.10%)	Discount Ra	ate (4.10%)	Di	scount Rate (5.10%)
Total OPEB Liability	\$	85,676	\$	73,998	\$	64,604

# <u>OPEB Expense and Deferred Outflows of Resources and Deferred Inflows of Resources Related to OPEB:</u>

For the year ended September 30, 2019, the County recognized OPEB expense of \$4,770. At September 30, 2019, the County reported deferred outflows of resources and deferred inflows of resources related to OPEB from the following sources:

	Deferred Outflows of Resources	Deferred Inflows of Resources
Differences Between Expected and Actual Experience Changes in Assumptions	\$	\$ 2,546 4,081
Contributions Made Subsequent to Measurement Date	2,289	
	\$2,289	\$6,627

Amounts currently reported as deferred outflows of resources and deferred inflows of resources related to OPEB benefits will be recognized in OPEB expense as follows:

	Am	ortization of
	Deferi	ed Resources
2019	\$	80
2020		(2,209)
2021		(2,209)
2022		0
2023		0
Thereafter		0

## -37-BRISCOE COUNTY, TEXAS

## NOTES TO FINANCIAL STATEMENTS FOR THE FISCAL YEAR ENDED SEPTEMBER 30, 2019

## **H. LITIGATION AND COMMITMENTS**

There is no pending litigation against the County at September 30, 2019, that would have a material effect on the financial statements.

Management has evaluated subsequent events through \_\_\_\_\_, 2019 the date which the financial statements were available to be issued.

## I. TAX ABATEMENTS

The County has entered into (two) ten year agreements allowed for under Texas State Law for the abatement of property taxes related to a wind farm operation within the County's jurisdiction.

One abatement runs through the 2025 tax year. The County has abated taxes in the amount of \$623,401 on taxable values of \$1,093,686 related to the 2018 tax levy.

The other abatement also runs through the 2025 tax year. The County has abated taxes in the amount of \$460,076 on taxable values of \$1,076,201 related to the 2018 tax levy.

**REQUIRED SUPPLEMENTARY INFORMATION** 

#### -38-BRISCOE COUNTY, TEXAS

#### SCHEDULE OF CHANGES IN NET PENSION LIABILITY (ASSET) AND RELATED RATIOS FOR THE YEAR ENDED SEPTEMBER 30, 2019

	_	12/31/2014	_	12/31/2015	_	12/31/2016	_	12/31/2017	_	12/31/2018
TOTAL PENSION LIABILITY / (ASSET)										
Service Cost Interest Cost	\$	58,605 132,136	\$	66,138 145.023	\$	74,568 156,602	\$	70,554 169,538	\$	78,565 184,412
Effect of Plan Changes		152,150		(6,315)		150,002		103,550		104,412
Effect of Economic/Demographic Changes Effect of Assumptions Changes or Inputs		21,292		(7,282) 23,625		(14,393)		4,246 24,148		(9,262)
Benefit Payments/Refunds of Contributions	_	(59,151)	_	(71,291)	_	(76,595)	_	(106,124)	_	(79,080)
Net Change in Total Pension Liability	\$	152,882	\$	149,898	\$	140,182	\$	162,362	\$	174,635
Total Pension Liability, Beginning	_	1,631,571	_	1,784,453	_	1,934,351	_	2,074,533	_	2,236,895
Total Pension Liability, Ending	\$	1,784,453	\$	1,934,351	\$	2,074,533	\$	2,236,895	\$	2,411,530
FIDUCIARY NET POSITION										
Employer Contributions	\$	37,105	\$	37,241	\$	39,086	\$	38,837	\$	41,975
Member Contributions Benefit Payments/Refunds of Contributions		36,480 (59,151)		40,044 (71,291)		43,087 (76,595)		44,349 (106,124)		46,787 (79,080)
Investment Income, Net of Expenses		121,318		(2,517)		141,734		299,516		(43,285)
Administrative Expenses		(1,418)		(1,376)		(1,539)		(1,549)		(1,843)
Other	-	9,178	-	(1,044)	-	(4,233)	_	(320)		522
Net Change in Fiduciary Net Position	\$	143,512	\$	1,057	\$	141,540	\$	274,709	\$	(34,924)
Fiduciary Net Position, Beginning	_	1,768,388	_	1,911,900	_	1,912,957	_	2,054,497	_	2,329,206
Fiduciary Net Position, Ending	\$	1,911,900	\$	1,912,957	\$	2,054,497	\$	2,329,206	\$	2,294,282
NET PENSION LIABILITY / (ASSET)	\$	(127,447)	\$_	21,394	\$	20,036	\$_	(92,311)	\$	117,248
Fiduciary Net Position as a % of Total Pension Liability	_	107.14%	_	98.89%	_	99.03%	_	104.13%	_	95.14%
County's Covered-Employee Payroll	\$	521,140	\$	572,054	\$	615,533	\$	633,562	\$	668,388
Net Pension Asset as a % of Covered Payroll	_	-24.46%	_	3.74%	_	3.26%	_	-14.57%	_	17.54%

Note: Only five years of data is presented in accordance with GASBS #68, paragraph 138. "The information for all periods for the ten year schedules that are required to be presented as required supplementary information may not be available initially. In these cases, during the transition period, that information should be presented for as many years as are available. The schedules should not include information that is not measured in accordance with the requirements of this Statement."

Exhibit B-1

#### -39-BRISCOE COUNTY, TEXAS

#### SCHEDULE OF EMPLOYER CONTRIBUTIONS FOR THE YEAR ENDED SEPTEMBER 30, 2019

Year Ending September 30,	 Actuarially Determined Contribution	 Actual Employer Contribution	 Contribution Deficiency (Excess)	 Pensionable Covered Payroll (1)	Actual Contribution as a % of Covered Payroll
2015	\$ 37,605	\$ 37,605	\$ -	\$ 562,854	6.68%
2016	38,959	38,959	-	609,308	6.39%
2017	38,843	38,843	-	627,439	6.19%
2018	40,975	40,975	-	656,755	6.24%
2019	44,708	44,708	-	699,758	6.39%

Note: Only five years of data are presented in accordance with GASBS #68, paragraph 138. "The information for all periods for the ten year schedules that are required to be presented as required supplementary information may not be available initially. In these cases, during the transition period, that information should be presented for as many years as are available. The schedules should not include information that is not measured in accordance with the requirements of this Statement."

#### Exhibit B-2

#### -40-BRISCOE COUNTY, TEXAS

#### Exhibit B-3

#### SCHEDULE OF CHANGES IN THE TOTAL OPEB LIABILITY AND RELATED RATIOS FOR THE YEAR ENDED SEPTEMBER 30, 2019

	_	12/31/2017 Total OPEB Liability	-	12/31/2018 Total OPEB Liability
Service Cost Interest Benefit Payments Differences between Expected and Actual Experience Changes in Assumptions	\$	2,234 2,926 (2,724) (2,649) 2,464	\$	4,178 2,801 (3,075) (1,276) (7,412)
Net Change	\$	2,251	\$	(4,784)
Beginning Balance	_	76,531	_	78,782
Ending Balance	\$	78,782	\$	73,998
Total OPEB Liability	\$_	78,782	\$	73,998
Covered Employee Payroll	\$	633,562	\$	668,388
Total OPEB Liability as a Percentage of Covered Employee Payroll		12.43%		11.07%

Note: Only two years of GASB 75 Data Available as of 12/31/2018. The remaining eight years of data will be built on a go forward basis.

#### -41-BRISCOE COUNTY, TEXAS

### Exhibit B-4

## BUDGETARY COMPARISON - GENERAL FUND FOR THE YEAR ENDED SEPTEMBER 30, 2019

Revenue: Taxes:							Variance with Final Budget Positive or (Negative)			
Property Taxes	\$	877,587	\$	877,587	\$	883,045	\$	5,458		
Other Taxes	Ψ	242.757	Ψ	242.757	Ψ	242,757	Ψ	0,400		
Intergovernmental Revenue and Grants		49,574		49,574		57,185		7,611		
Fines and Fees		121,000		121,000		134,664		13,664		
Investment Earnings		5,300		5,300		26,064		20,764		
Rents and Royalties		6,000		6,000		6,000		20,701		
Other Revenue		5,500		5,500		1,759		(3,741)		
Total Revenues	\$	1,307,718	\$	1,307,718	\$	1,351,474	\$	43,756		
	Ť	.,	Ť <u> </u>	.,	Ť	.,	Ť <u>–</u>			
Expenditures:										
Current:										
General Administration	\$	476,592	\$	476,592	\$	370,772	\$	105,820		
County Judge		78,817		78,817		74,721		4,096		
County & District Clerk		105,678		105,678		97,247		8,431		
Treasurer		45,854		45,854		44,875		979		
Tax Assessor Collector		78,940		78,940		81,373		(2,433)		
County Attorney		89,856		89,856		90,197		(341)		
Justice of Peace #1		41,476		41,476		41,161		315		
Justice of Peace #2		35,630		35,630		34,420		1,210		
County Sheriff		236,466		236,466		182,691		53,775		
Extension Services		65,790		65,790		63,311		2,479		
Courthouse Operations and Maintenanc	e	220,839		220,839		97,535		123,304		
District Court		5,173		5,659		7,184		(1,525)		
Jurors		4,100		3,614		605		3,009		
Total Expenditures	\$	1,485,211	\$	1,485,211	\$	1,186,092	\$	299,119		
Excess of Revenues										
Over Expenditures	\$	(177,493)	\$	(177,493)	\$	165,382	\$	342,875		
Other Financing Sources:										
Transfers In	\$	70,207	\$	70,207	\$		\$	(70,207)		
Total Other Financing Sources	\$	70,207	\$	70,207	\$	0	\$	(70,207)		
-								· · · ·		
Net Change in Fund Balances	\$	(107,286)	\$	(107,286)	\$	165,382	\$	272,668		
Fund Balances - Beginning		1,469,695		1,469,695		1,469,695				
Fund Balances - Ending	\$_	1,362,409	\$	1,362,409	\$	1,635,077				

#### -42-BRISCOE COUNTY, TEXAS

### Exhibit B-5

## BUDGETARY COMPARISON - ROAD AND BRIDGE FOR THE YEAR ENDED SEPTEMBER 30, 2019

Revenue:	-	(Una Budgete Original	auditeo ed Am		_	Actual	/ariance with Final Budget Positive or (Negative)
Taxes:							
Property Taxes	\$	205,853	\$	205,853	\$	207,134	\$ 1,281
Other Taxes		56,939		56,939		56,943	4
License and Permits		82,300		82,300		111,406	29,106
Intergovernmental Revenue and Grants		39,900		39,900		41,464	1,564
Charges for Services		8,550		8,550		10,474	1,924
Investment Earnings		5,300		5,300		12,488	7,188
Other Revenue		0		0		200	 200
Total Revenues	\$	398,842	\$	398,842	\$	440,109	\$ 41,267
Expenditures: Current:							
Road and Bridge	\$_	591,577	\$	591,577	\$	489,800	\$ 101,777
Total Expenditures Excess of Revenues	\$_	591,577	\$	591,577	\$	489,800	\$ 101,777
Over Expenditures	\$	(192,735)	\$	(192,735)	\$	(49,691)	\$ 143,044
Net Change in Fund Balances	\$	(192,735)	\$	(192,735)	\$	(49,691)	\$ 143,044
Fund Balances - Beginning	_	497,125		497,125		497,125	
Fund Balances - Ending	\$	304,390	\$	304,390	\$_	447,434	

## -43-BRISCOE COUNTY, TEXAS

## NOTES TO REQUIRED SUPPLEMENTARY INFORMATION FOR THE YEAR ENDED SEPTEMBER 30, 2019

## A. PENSION PLAN

## CHANGES OF BENEFIT TERMS

There were no changes of benefit terms that affected measurement of the total pension liability during the measurement period.

CHANGES OF ASSUMPTIONS

There were no changes of assumptions or inputs that affected measurement of the total pension liability during the measurement period.

## **B. BUDGETARY DATA**

The County follows these procedures in establishing budgetary data reflected in these financial statements:

- 1. Prior to October 1st, the budget is legally enacted through adoption of an order by the Commissioners' Court.
- 2. Any amendments altering expenditures of any department must be approved by the Commissioners' Court. There must be an emergency condition existing in order for the Court to increase the total budget.
- 3. Budgets for the General Fund, Road and Bridge Fund, and Jury Fund are adopted on a basis consistent with generally accepted accounting principles (GAAP). Budget and actual amounts are recorded on the same basis.
- 4. Expenditures in excess of appropriations are required by state statutes to be reported down to the department classification.
- 5. The budgeted amounts presented in these statements are as originally adopted, or as amended by, the Commissioners' Court during the year ended September 30, 2019.

# C. EXCESS EXPENDITURES OVER APPROPRIATIONS

The excess expenditures over appropriations for General Fund tax assessor collector, county attorney, and district court were covered by available unassigned fund balance.

OTHER INFORMATION REQUIRED BY GOVERNMENT AUDITING STANDARDS

## BOLINGER, SEGARS, GILBERT & MOSS, L.L.P. CERTIFIED PUBLIC ACCOUNTANTS PHONE: (806) 747-3806 FAX: (806) 747-3815 8215 Nashville Avenue Lubbock, Texas 79423-1954

## REPORT ON INTERNAL CONTROL OVER FINANCIAL REPORTING AND ON COMPLIANCE AND OTHER MATTERS BASED ON AN AUDIT OF FINANCIAL STATEMENTS PERFORMED IN ACCORDANCE WITH GOVERNMENT AUDITING STANDARDS

## Independent Auditor's Report

To the Honorable Judge and Members of the Commissioners' Court of Briscoe County, Texas

We have audited, in accordance with the auditing standards generally accepted in the United States of America and the standards applicable to financial audits contained in *Government Auditing Standards* issued by the Comptroller General of the United States, the financial statements of the governmental activities, each major fund, and the aggregate remaining fund information of Briscoe County, Texas (the County), as of and for the year ended September 30, 2019, and the related notes to the financial statements, which collectively comprise the County's basic financial statements, and have issued our report thereon dated \_\_\_\_\_\_, 2019.

## Internal Control Over Financial Reporting

In planning and performing our audit of the financial statements, we considered the County's internal control over financial reporting (internal control) to determine the audit procedures that are appropriate in the circumstances for the purpose of expressing our opinions on the financial statements, but not for the purpose of expressing an opinion on the effectiveness of the County's internal control. Accordingly, we do not express an opinion on the effectiveness of the County's internal control.

A *deficiency in internal control* exists when the design or operation of a control does not allow management or employees, in the normal course of performing their assigned functions, to prevent, or detect and correct, misstatements on a timely basis. A *material weakness* is a deficiency, or a combination of deficiencies, in internal control such that there is a reasonable possibility that a material misstatement of the entity's financial statements will not be prevented, or detected and corrected on a timely basis. A *significant deficiency* is a deficiency, or a combination of deficiencies, in internal control such that there is a reasonable possibility that a material misstatement of the entity's financial statements will not be prevented, or detected and corrected on a timely basis. A *significant deficiency* is a deficiency, or a combination of deficiencies, in internal control that is less severe than a material weakness, yet important enough to merit attention by those charged with governance.

Our consideration of internal control was for the limited purpose described in the first paragraph of this section and was not designed to identify all deficiencies in internal control that might be material weaknesses or significant deficiencies and therefore, material weaknesses or significant deficiencies may exist that were not identified. Given these limitations, during our audit we did not identify any deficiencies in internal control that we consider to be material weaknesses. However, material weaknesses may exist that have not been identified.

## **Compliance and Other Matters**

As part of obtaining reasonable assurance about whether the County's financial statements are free from material misstatement, we performed tests of its compliance with certain provisions of laws, regulations, contracts, and grant agreements, noncompliance with which could have a direct and material effect on the determination of financial statement amounts. However, providing an opinion on compliance with those provisions was not an objective of our audit, and accordingly, we do not express such an opinion. The results of our tests disclosed no instances of noncompliance or other matters that are required to be reported under *Government Auditing Standards*.

## **Purpose of this Report**

The purpose of this report is solely to describe the scope of our testing of internal control and compliance and the results of that testing, and not to provide an opinion on the effectiveness of the entity's internal control or on compliance. This report is an integral part of an audit performed in accordance with *Government Auditing Standards* in considering the entity's internal control and compliance. Accordingly, this communication is not suitable for any other purpose.

Balinger, Segars, Silbert & Mars LLP

**Certified Public Accountants** 

Lubbock, Texas

# BOLINGER, SEGARS, GILBERT & MOSS, L.L.P.

CERTIFIED PUBLIC ACCOUNTANTS

PHONE: (806) 747-3806

# FAX: (806) 747-3815

LUBBOCK, TEXAS 79423-1954

\_\_\_\_\_, 2020

To the Honorable Judge and Members of the Commissioners' Court of Briscoe County, Texas

We have audited the financial statements of Briscoe County, Texas (the County) for the year ended September 30, 2019, and have issued our report thereon dated \_\_\_\_\_\_, 2020. Professional standards require that we provide you with information about our responsibilities under generally accepted auditing standards and *Government Auditing Standards*, as well as certain information related to the planned scope and timing of our audit. We have communicated such information in our engagement letter to you dated September 9, 2019. Professional standards require that we provide you with the following information related to our audit.

## Significant Audit Findings

## Qualitative Aspects of Accounting Practices

Management is responsible for the selection and use of appropriate accounting policies. In accordance with the terms of our engagement letter, we will advise management about the appropriateness of accounting policies and their application. The significant accounting policies used by the County are described in the notes to the financial statements. No new accounting policies were adopted and the application of existing policies was not changed during the year ended September 30, 2019. We noted no transactions entered into by the County during the year for which there is a lack of authoritative guidance or consensus. There are no significant transactions that have been recognized in the financial statements in a different period than when the transaction occurred.

Accounting estimates are an integral part of the financial statements prepared by management and are based on management's knowledge and experience about past and current events and assumptions about future events. Certain accounting estimates are particularly sensitive because of their significance to the financial statements and because of the possibility that future events affecting them may differ significantly from those expected. The most sensitive estimate affecting the financial statements is the estimate of useful lives used to depreciate capital assets. Management's estimate of the useful lives for capital assets is based on industry accepted ranges and information provided by various vendors and other sources. We evaluated the key factors and assumptions used to develop the estimated useful lives of the capital assets in determining that it is reasonable in relation to the financial statements taken as a whole.

Certain financial statement disclosures are particularly sensitive because of their significance to financial statement users. The most sensitive disclosure affecting the financial statements is disclosed in note E. This note describes the County's retirement pension plan.

The disclosures in the financial statements are neutral, consistent, and clear.

## To the Honorable Judge and Members of the Commissioners' Court \_\_\_\_\_, 2019

Page 2

## Difficulties Encountered in Performing the Audit

We encountered no significant difficulties in dealing with management in performing and completing our audit.

## Corrected and Uncorrected Misstatements

Professional standards require us to accumulate all known and likely misstatements identified during the audit, other than those that are trivial, and communicate them to the appropriate level of management. Management has corrected all such misstatements. The misstatements detected as a result of audit procedures were corrected by management and are attached to this letter.

## **Disagreements with Management**

For purposes of this letter, professional standards define a disagreement with management as a financial accounting, reporting, or auditing matter, whether or not resolved to our satisfaction, that could be significant to the financial statements or the auditor's report. We are pleased to report that no such disagreements arose during the course of our audit.

#### Management Representations

We have requested certain representations from management that are included in the management representation letter dated \_\_\_\_\_, 2020.

#### Management Consultations with Other Independent Accountants

In some cases, management may decide to consult with other accountants about auditing and accounting matters, similar to obtaining a "second opinion" on certain situations. If a consultation involves application of an accounting principle to the County's financial statements or a determination of the type of auditor's opinion that may be expressed on those statements, our professional standards require the consulting accountant to check with us to determine that the consultant has all the relevant facts. To our knowledge, there were no such consultations with other accountants.

#### Other Audit Findings or Issues

We generally discuss a variety of matters, including the application of accounting principles and auditing standards, with management each year prior to retention as the County's auditors. However, these discussions occurred in the normal course of our professional relationship and our responses were not a condition to our retention.

We applied certain limited procedures to the MD&A, Schedule of Changes in Net Pension Liability (Asset) and Related Ratios, Schedule of Employer Contributions, Schedule of Changes in the Total OPEB Liability and Related Ratios, and the Budgetary Comparison Schedules, which is required supplementary information (RSI) that supplements the basic financial statements. Our procedures consisted of inquiries of management regarding the methods of preparing the information and comparing the information for consistency with management's responses to our inquiries, the basic financial statements, and other knowledge we obtained during our audit of the basic financial statements. We did not audit the RSI and do not express an opinion or provide any assurance on the RSI.

# To the Honorable Judge and Members of the Commissioners' Court \_\_\_\_\_, 2019 Page 3

## Restriction on Use

This information is intended solely for the use of the County Commissioners and management of Briscoe County, Texas and is not intended to be and should not be used by anyone other than these specified parties.

Very truly yours,

Bolinger, Segars, Bilbert & Mars LLP

**Certified Public Accountants** 

Client:	08895 - Briscoe County, Texas		
Engagement:	08895 - 2019 Briscoe County, Texas		
Period Ending:	9/30/2019		
Trial Balance:	GASB Fund Trial Balance		
Workpaper:	Adjusting Journal Entries		
Fund Level:	All		
Index:	All		
Account	Description	Debit	Credit
Adjusting Journal B			
Adjusting Journal En Opening Balance Entry			
01-14000	ACCRUED INTEREST RECEIVABLE	1,930.83	
01-14500	DELINQUENT TAXES RECEIVABLE	36,773.85	
01-15000	PREPAID EXPENSES	17,374.00	
01-14510	ALLOWANCE FOR UNCOLLECTIBLE TAXES		26,586.02
01-20000	ACCOUNTS PAYABLE - AUDITOR		1,898.62
01-20500			10,187.83
01-21002 Total	BEGINNING BALANCE EQUITY	56,078.68	17,406.21 56,078.68
Total			30,070.00
Adjusting Journal En			
To reverse prior year a			
01-20000	ACCOUNTS PAYABLE - AUDITOR	1,898.62	
01-46903	PRISONER CARE		857.00
01-46913	DISPATCH FEE		1,041.62
Total		1,898.62	1,898.62
Adjusting Journal En	tries JE # 3		
To adjust prepaid expe	nses		
01-15000	PREPAID EXPENSES	1,110.25	
01-44603	WORKERS COMP		262.75
01-44803	INSURANCE & BONDS		806.25
01-45103	DUES & FEES	4 440 25	41.25
Total		1,110.25	1,110.25
Adjusting Journal En	tries JE # 4		
To adjust accrued inter	est on certificate of deposits.		
01-14000	ACCRUED INTEREST RECEIVABLE	6,121.26	
02-14000	ACCRUED INT RECEIVABLE	694.28	
03-14000	ACCRUED INT RECEIVABLE	105.49	
01-30302	C.D. INTEREST		6,121.26
02-31101	CD INT-PCT 1		694.28
03-30302	C.D. INTEREST	C 004 02	105.49 6,921.03
Total		6,921.03	6,921.03
Adjusting Journal En			
To record additional ad			
01-70511		1,483.41	1 100 11
01-20000 <b>Total</b>	ACCOUNTS PAYABLE - AUDITOR	1,483.41	1,483.41 1,483.41
		.,	.,
Adjusting Journal En To reclass formula grad			
01-90402	INDIGENT DEFENSE	2,720.00	
01-33000	FORMULA GRANT	2,720.00	2,720.00
Total		2,720.00	2,720.00
Adjusting Journal En To adjust delinquent ta			
01-14510	ALLOWANCE FOR UNCOLLECTIBLE TAXES	8,413.24	
01-20500	DEFERRED REVENUE - TAXES	2,335.08	
01-14500	DELINQUENT TAXES RECEIVABLE		10,748.32
Total		10,748.32	10,748.32